Hidable Navigation Bar instructions

Instructions

This profile makes minor changes to your site layout and hides the top module zone when you scroll down the page.

Changes made by this profile

Site layout (in **Control Panels > Look and Feel > General layout > Site layout**) will be set to Classic Bootstrap (fixed top navbar).

Preference Site logo (feature_sitelogo) will be disabled so that logos and site title are not shown twice.

After scrolling down a bit, the fixed top bar will disappear and the topbar zone (if any) will become sticky. This is made through the addition of a module with some JavaScript.

This profile is best demonstrated after applying the Collaborative Community profile which includes site title and topbar module with menus or you can see it applied as an example on the official documentation site too: https://doc.tiki.org

Upgrading

When there is a new version you can re-apply the profile but the older version's module must be unassigned manually to avoid having two clashing modules applied at the same time.

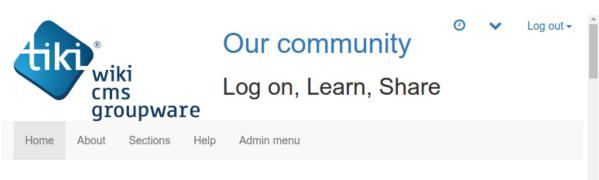
Uninstall

There is no uninstall feature for profiles. If you want to "uninstall" you can simply unassign the module and remove this instructions page. Also remember to switch back the site layout to whatever it was before (you can see the latest changes recorded in the Tiki logs).

Screenshots

Changes in header section:

wiki cms groupware Our comr	
Home About Sections Help Admin menu	
🐠 Our community 💿 🗸	Log out -
Home About Sections Help Admin menu	
🐠 Our community 💿 🗸	Log out -
Thank you for becoming a	
Home About Sections Help Admin menu	Thank you for Log out -
As a member of the community, you will be able to attend to a Weld You can choose your preferred date below, and the winning choice	



Community Members HomePage

Thank you for becoming a registered member of our community

As a member of the community, you will be able to attend to a Welcome Barbecue. You can choose your preferred date below, and the winning choice among the last new members will be the date of the event.

In addition, you can propose activities for the Community along the year, lasting more than one day if needed (add a date, and drag & extend events in the full calendar shown below). See the Common Agenda below. You can also display the activities as a resource view.



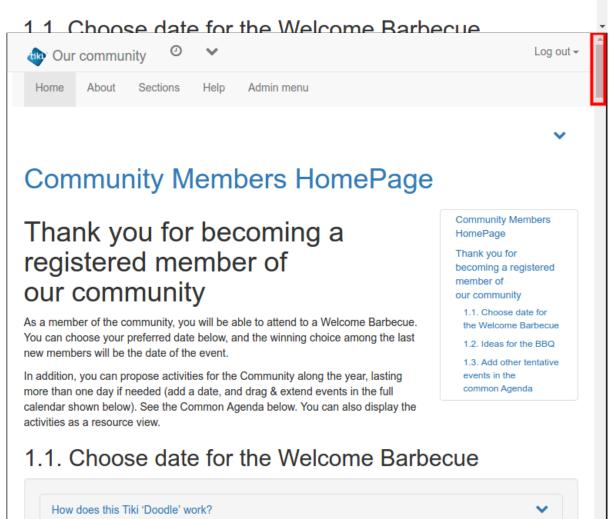
Thank you for becoming a registered member of our community

1.1. Choose date for

the Welcome Barbecue

1.2. Ideas for the BBQ

1.3. Add other tentative events in the common Agenda

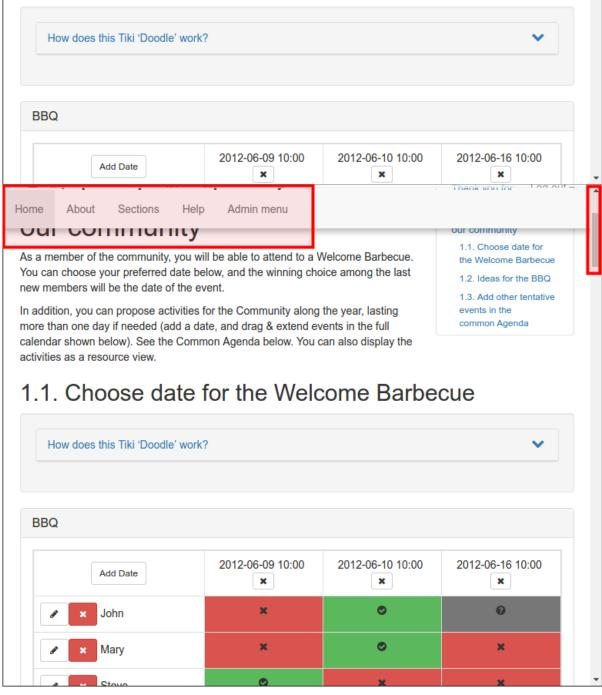


Thank you for becoming a registered member of our community

As a member of the community, you will be able to attend to a Welcome Barbecue. You can choose your preferred date below, and the winning choice among the last new members will be the date of the event.

In addition, you can propose activities for the Community along the year, lasting more than one day if needed (add a date, and drag & extend events in the full calendar shown below). See the Common Agenda below. You can also display the activities as a resource view.

1.1. Choose date for the Welcome Barbecue



Community Members HomePage Thank you for becoming a registered member of our community 1.1. Choose date for the Welcome Barbecue 1.2. Ideas for the BBQ 1.3. Add other tentative

events in the common Agenda